

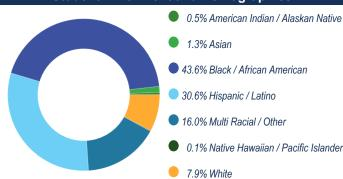
## FIRST PHILADELPHIA PREPARATORY **CHARTER SCHOOL**

### 2021-22 SCHOOL PROGRESS REPORT ON **EDUCATION AND EQUITY**

School Code | 3364 Sector | Charter Network | Charters Principal Name I Dr. Max Klink Address I 4300 Tacony St Phone | 215-743-3100 Website | ap-schools.org/First-Phila-Prep/ Report Type | K-8 School Grades in Report | K-8 Admissions Category | Citywide With Criteria

> **Turnaround Model I N/A** Receives HS Report | Yes Oct 1 Enrollment | 1397

### **Student Enrollment and Demographics**



1565

Total Number of Students Served for 10+ Davs Over the Year

5.0%

% English Learners

21.8%

% Students with IEPs

80.2%

% Economically Disadvantaged

#### **Student Attendance**

21.2%

of Instructional Days

% Students Attending at Least 95%

45.1%

% Students Attending at Least 90% of Instructional Days

### **Score Level**

### Level 5

### **Performance**

At or Above Target in 0 out of 9 Eligible Metrics 0.0 %

### **Improvement**

Insufficient Data for Score

#### **Goal Performance (All Students)**

**GOAL 1 | PSSA ELA % of Students Proficient** or Advanced (Grades 3-8)

Score: 19.4 %

-23.1 pts from 2021-2022 target

**NOT MEETING** 

no data prior year

**GOAL 2 | PSSA ELA % of Students Proficient** or Advanced (Grade 3)

Score: 17.9 %

-21.4 pts from 2021-2022 target

**NOT MEETING** 

no data prior year

**GOAL 3 | PSSA Math % of Students Proficient** or Advanced (Grades 3-8)

Score: 3.6 %

-25.1 pts from 2021-2022 target

**NOT MEETING** 

no data prior year

Meeting Target Not Meeting Target

### American Indian / Alaskan Native

Insufficient Data for Score

**Performance** 

Insufficient Data for Score

**Improvement** 

Level

**Asian** 

Insufficient Data for Score

Insufficient Data for Score

#### Black / African American

**Insufficient Data** for Score

**Insufficient Data** for Score

#### **Hispanic / Latino**

**Insufficient Data** for Score

**Insufficient Data** for Score

#### Multi Racial / Other

**Insufficient Data** for Score

**Insufficient Data** for Score

#### **Native Hawaiian / Pacific Islander**

**Insufficient Data** for Score

**Insufficient Data** for Score

#### White

**Insufficient Data** for Score

**Insufficient Data** for Score

#### **English Learners**

**Insufficient Data** for Score

**Insufficient Data** for Score

#### Students with IEPs

**Insufficient Data** for Score

**Insufficient Data** for Score

#### **Economically Disadvantaged**

**Insufficient Data** for Score

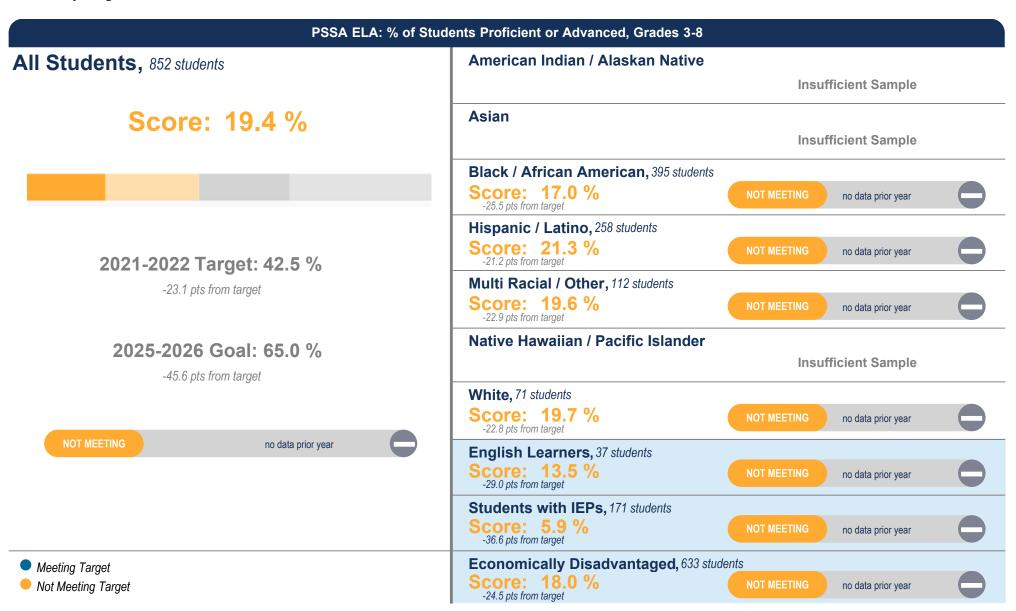
**Insufficient Data** for Score

## Reading/ELA: Every Student Reads On or Above Grade Level

Goal 1 - Reading Grades 3-8

School Code | 3364 School Name | First Philadelphia Preparatory Charter School

**Goal 1:** The percentage of students in grades 3-8 who are proficient on the state ELA assessment will grow from 35.7% in August 2019 to 65.0% by August 2026

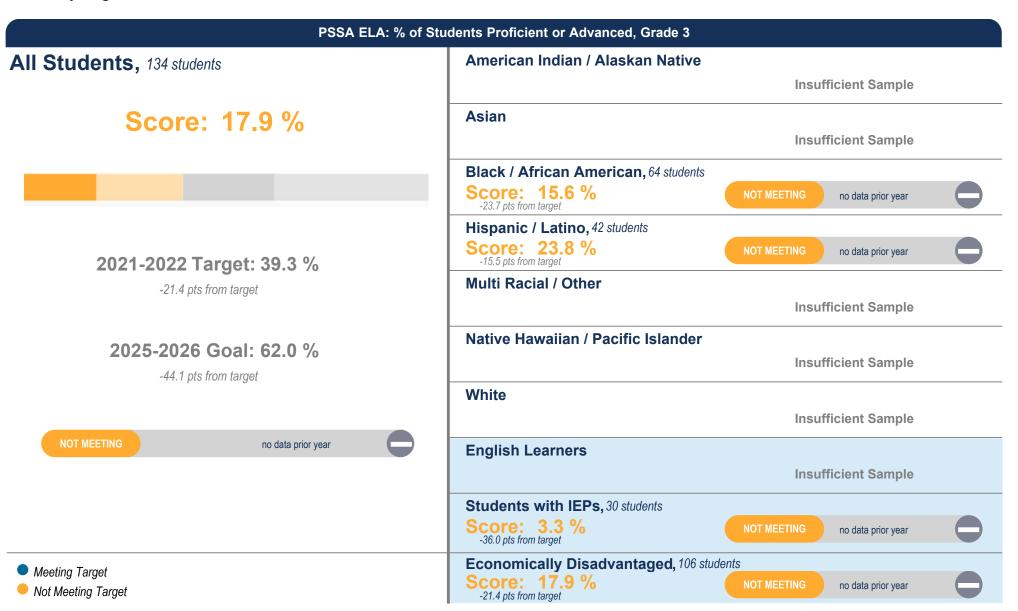


## Reading/ELA: Every Student Reads On or Above Grade Level

Goal 2 - Reading Grade 3

School Code | 3364 School Name | First Philadelphia Preparatory Charter School

**Goal 2:** The percentage of 3rd grade students who are proficient on the state ELA assessment will grow from 32.5% in August 2019 to 62.0% by August 2026

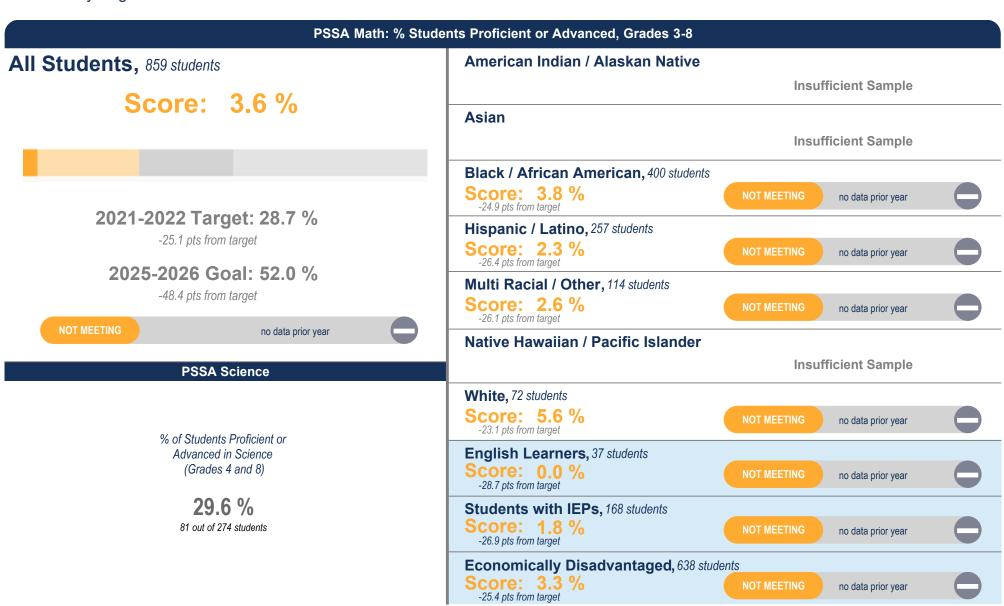


### Math & Science: Every Student Performs On or Above Grade Level

Goal 3 - Math Grades 3-8

School Code | 3364 School Name | First Philadelphia Preparatory Charter School

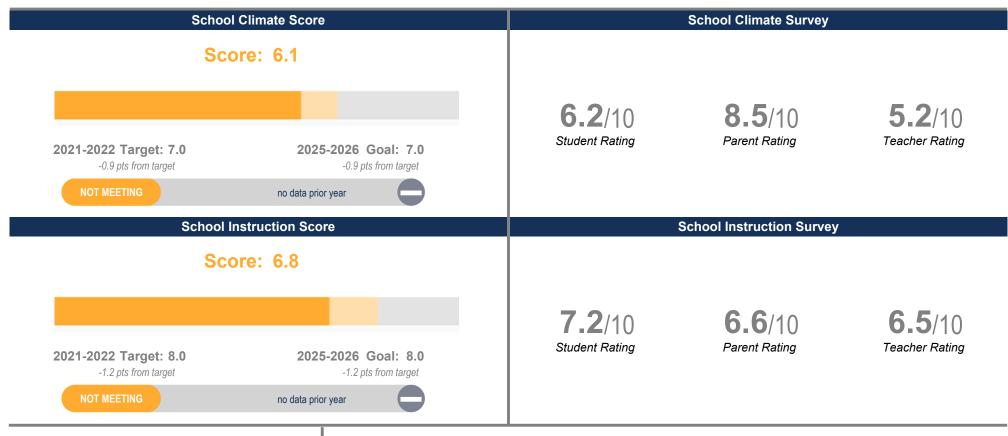
**Goal 3:** The percentage of students in grades 3-8 who are proficient on the state Math assessment will grow from 21.6% in August 2019 to 52.0% by August 2026



**Guardrail 1 - Welcoming and Supportive Schools** 

School Code | 3364 School Name | First Philadelphia Preparatory Charter School

**Guardrail 1:** Every school will be a safe, welcoming and healthy place where our students, staff and community want to be and learn each day. This means that our schools will be: 1) environmentally safe and clean; and 2) spaces with inclusive climates that provide students with access to robust social, emotional, and mental health supports.





Not Meeting Target



School Has at Least 2 Behavioral/Mental Health Support FTEs per 500 Students

**Guardrail 1 - Welcoming and Supportive Schools** 

School Code | 3364 School Name | First Philadelphia Preparatory Charter School

**Guardrail 1:** Every school will be a safe, welcoming and healthy place where our students, staff and community want to be and learn each day. This means that our schools will be: 1) environmentally safe and clean; and 2) spaces with inclusive climates that provide students with access to robust social, emotional, and mental health supports.

% of Students Attending a	t Least 95% of Instructional Days	% of Students Attending		
tudents: 1,565 Students		Greater Than 95% of Instructional Days	21.2 %	
Sco	re: 21.2 %	90-95% of Instructional Days	23.9 %	
		85-90% of Instructional Days	18.9 %	
2021-2022 Target: 52.9 % -31.7 pts from target	2025-2026 Goal: 60.0 % -38.8 pts from target	80-85% of Instructional Days	15.9 %	
NOT MEETING	no data prior year	Less than 80% of Instructional Days	20.2 %	
% of Students Attending a	t Least 90% of Instructional Days	Additional Metrics		
Students: 1,565 Students  Score: 45.1 %		Not Applicable	Not Applicable	
Sco	re. 45.1 %			
Sco	re. 45.1 %	% of Teachers Attending at Least 95% of Work Days (Cumulative)	Teacher Annual Retention	
2021-2022 Target: 82.3 % -37.2 pts from target	2025-2026 Goal: 94.0 % -48.9 pts from target	at Least 95% of Work	Teacher Annual Retention  Not Applicable	



Not Meeting Target

Guardrail 2 - Enriching and Well-rounded School Experiences

**Guardrail 3 - Partnering with Parents / Family Members** 

School Code | 3364 School Name | First Philadelphia Preparatory Charter School

**Guardrail 2:** Every student will have a well-rounded education with co-curricular opportunities, including arts and athletics, integrated into the school experience.

**Guardrail 3:** Every parent and guardian will be welcomed and encouraged to be partners in their child's school community.

% of Students Participating in Visual / Performing Arts **School Relationship Score** Score: 6.9 % of Students Participating in Visual / Performing Arts 2021-2022 Target: 8.0 100.0 % -1.1 pts from target 1,311 out of 1,311 students **NOT MEETING** no data prior year **Additional Metrics Not Applicable** School Has a SAC/Parent Advisory Group **Not Applicable** School Has a SAC/Parent Advisory Group That Meets Regularly **Not Applicable** Meeting Target Number of SAC/Parent Advisory Group Not Meeting Target Meetings

**Guardrail 4 - Addressing Racist Practices** 

School Code | 3364 School Name | First Philadelphia Preparatory Charter School

Guardrail 4: Our students' potential will not be limited by practices that perpetuate systemic racism and hinder student achievement.

	Suspension Disproportionality			% of Students Receiving Zero Out-of-School Suspensions			
	% of Enrollment (Total Enrollment) (1397)		% of Suspensions Given to Each Subgroup	All Students: 1,565 Students			
All Students							
American Indian / Alaskan Native	0.5 %	(7)	0.0 %	94.3 %			
Asian	1.3 %	(18)	0.0 %				
Black / African American	43.6 %	(609)	56.1 %	<b>2021-2022 Target:</b> -0.7 pts from targ		2025-2026 Goal: 95.0 % -0.7 pts from target	
Hispanic / Latino	30.6 %	(428)	17.5 %	NOT MEETING	n	no data prior year	
Multi Racial / Other	16.0 %	(224)	21.9 %		'	io data piloi yeai	
Native Hawaiian / Pacific Islander	0.1 %	(1)	0.0 %	% of Students Qu	alified to Attend Cri	teria-Based High	Schools
White	7.9 %	(110)	4.4 %	All Students	Black / African America		panic / atino
English Learners	5.0 %	(70)	2.6 %	Not Applicable	Not Applicable		pplicable
Students with IEPs	21.8 %	(305)	39.5 %				
Economically Disadvantaged	80.2 %	(1120)	86.0 %	<ul><li>Meeting Target</li><li>Not Meeting Target</li></ul>			